Inwood

OFFICE INVIRONMENTS

Inwood Office Invironments warrants its products to be free from defects in materials and workmanship given normal use and proper care, for a period of ten (10) years of single shift service.

Specific components are warranted to be free from defects in materials and workmanship for the following periods of time from the date of initial shipment:

electrical components	two (2) years
pneumatic cylinders	three (3) years
control mechanisms	three (3) years
casters	three (3) years

Fabrics will be covered only by the warranty of the original manufacturer.

Inwood tenders this warranty only to original purchasers acquiring our products through those parties specifically authorized by Inwood to sell our products. Repair and/or replacement, at our option, will be made on any part or parts found to be defective within the terms of the warranty. The warranty shall not include any labor or shipping costs for replacement of any such parts or materials.

This warranty does not cover

- Damage(s) caused by a transportation company
- Damage(s) resulting from user modification, alterations, misuse, abuse or negligent use of our product
- Damage(s), defect(s), or product failure(s) due to customers request for modifications to product design, product dimensions, product arrangement or normal product specifications
- Natural variations in color, grain, or texture of wood and other covering materials over which Inwood has no control
- Wearing or cuts to covering materials
- Customer's Own Materials (COM)

Inwood does not make any other warranties except as expressly set forth above, either expressed or implied, including any warranty of merchantability or fitness for any particular purpose. Inwood shall not be liable for consequential or incidental damages under this warranty.

Further, Inwood makes no warranties, expressed or implied, for improper assembly and/or installation of its products.

order procedure

Inwood does not accept orders verbally. Orders may be faxed, e-mailed or mailed directly to:

Inwood Office Invironments PO Box 646 Jasper, IN 47546 Fax: 812.482.9732 E-mail: inwood@inwood.net

All orders from authorized & credit-approved Inwood Office Invironments dealers must be in writing and must include the following information:

Date

Purchase Order Number Bill to Address Ship to Address Special Shipping Instructions (delivery notification, special ship dates, ship complete or split shipments, and tags if applicable) Complete Model Numbers (include finish & fabric numbers) Net Price Requested Delivery Date (if applicable)

order confirmation

All complete orders will be entered and acknowledged promptly with approximate shipping date(s), transit times, and other pertinent information. This acknowledgement is the final agreement between

Inwood and the customer, superseding all previous communications regarding the order. NOTE It is the customer's responsibility to check the acknowledgment for accuracy. Please advise Inwood immediately of any discrepancies.

changes and cancellations

Because many of our casegood products and all of our seating products are made to order, we must limit customer changes and cancellations. We regret that changes and cancellations are not possible once production has begun. Production normally begins 48 hours after receipt of order. Orders for standard casegood products with in-stock finishes may be cancelled for a 30% restocking fee. Any non-stock finish is considered made to order and cannot be changed or cancelled.

delivery information

Shipments are FOB destination for the 48 contiguous states. Orders are priced by destination zone as listed by state.



zone 1 🗌

Alabama, Arkansas, Connecticut, Delaware, Florida, Georgia, Illinois, indiana, Iowa, Kansas, Kentucky, Louisiana, Maine, Maryland, Massachusetts, Michigan, Minnesota, Missouri, Nebraska, New Hampshire, New Jersey, New York, North Carolina, Ohio, Oklahoma, Pennsylvania, Rhode Island, South Carolina, Tennessee, Texas, Virginia, West Virginia and Wisconsin.

zone 2 🔲

Arizona, California, Colorado, Idaho, Montana, Nevada, New Mexico, North Dakota, Oregon, South Dakota, Utah, Washington and Wyoming.

Orders of less than 500 lbs will be assessed a handling charge of \$100.00 net per order. Inwood reserves the right to select the most appropriate carrier and routing on all shipments. Any charge arising from failure to receive a shipment, rerouting while in transit or carrier storage charges are not included in prices shown and will be billed to the 'sold to' account on the order.

Any order requiring special delivery services will incur additional charges at the time of invoicing. All such requirements must be noted on the purchase order. These are services that are billed to Inwood by the freight company or require the usage of specialized carriers, and not included in the standard price of the product. Examples of such services include:

- delivery notification or call ahead requests
- \$10 Net Charge
- ¬ inside delivery minimum \$100 Net Charge
- ¬ non dock deliverv
- minimum \$100 Net Charge
- weekend delivery (friday after 4:00pm-sunday night) minimum \$500 Net Charge
- residential delivery
- Customer Service may assist you in determining your special delivery requirements and any additional charges that may apply
- ¬ fuel surcharges
- We will continue to do our best to absorb the increased cost from our transportation vendors; however, if the price

of fuel increases above the normal rates, it may require us to pass on the increased costs. We will address this situation with a fuel surcharge rather than a price increase so that we can eliminate it as appropriate.

Contact Customer Service if you are unsure if your order requires one or more of the above services. We will make every attempt to avoid additional charges by giving options on what we can do within our standard delivery prices.

All prepaid shipments by Inwood Office Invironments will be on carriers of our choice. If you choose to order product FOB Factory, please specify the carrier you require. Product will ship Freight Collect and Inwood's responsibility will cease upon delivery to the carrier.

order postponements and delivery changes

Changes may be made to delivery address no later than 5 days before the acknowledged ship date of an order. Contact Customer Service for charges which may be incurred for delivery charges within 5 days of the acknowledged ship date. If it becomes necessary to postpone an order after production has begun, the order will be completed, stored and invoiced to the customer with normal terms. Storage fees of \$2.00 per 100 lbs or \$5.00 minimum per day will occur on all orders that are not picked up or released for shipment after 10 working days from the acknowledged ship date.

claim process for merchandise damage/shortage/carrier delay

All products produced by Inwood are carefully inspected and properly packed prior to shipment. All shipments are delivered to the transportation company in good condition. If you receive a shipment that has damage, product shortage, or delivery has been delayed by the carrier, the following steps must be taken:

- Before signing for any merchandise, make notation of all visible damage, shortages, and/or time of truck arrival on the freight bill (bill of lading).
- Contact Inwood Customer Service within 15 calendar days of goods receipt to report issue. Legal title to merchandise passes to the buyer upon acceptance by the carrier. We will work with you to file any necessary claims when reported to us within the 15 day time frame.
- Retain all packing materials/cartons for inspection by the carrier agent.

Failure to make any claims against Inwood Office Invironments within 15 days shall constitute acceptance of the merchandise and a waiver of any errors or shortages discovered upon inspection.

repairs and returns

No repairs or returns will be considered without first obtaining our written permission. Such requests must be made in writing within 15 days of the invoice. Authorization must be obtained from Customer Service prior to repairs being made if Inwood is expected to pay these charges. Charges will be approved only after an estimate has been provided. Credit will be issued only after receipt of repair bills.

Made to order items are not returnable. This includes upholstered seating, special items, special finishes, and any non-stock finish. Authorized returns of stock items will be charged a minimum 30% restocking fee. All returns are subject to an attempted pick-up charge of \$200. Please insure that all goods are packed and tagged correctly before calling Inwood for pick up. All RMA's (Return Materials Authorization) will expire within 30 days of notification. Once expired, a new authorization is required for any return. Upon receipt of returned goods, Inwood will inspect and assess responsibility for any defects. If damage of the merchandise was caused by abuse, alteration, or unauthorized repair, we may offer to repair the merchandise for a fee. The final responsibility for determining damage remains with Inwood.

All merchandise must be shipped freight prepaid or we will not accept. All merchandise being returned must be properly packed and protected to insure that no further damage is incurred during transportation back to Inwood.

special construction agreement

When requested that Inwood Office invironments Inc. modify, change or alter its standard product in order to meet the specific needs of Customer, Inwood shall exercise its best efforts to modify its standard product to incorporate the modifications and changes requested by Customer. Inwood Office Invironments disclaims any warranty with respect to the modifications or changes requested by Customer and its standard warranty shall not apply to said modifications or changes. Customer shall have no right to rescind its order of this product after production of the product has begun. Customer assumes the risk of the use of Inwood Office invironments product containing the modifications or changes requested by Customer. In no event shall the product containing the modifications or changes requested by Customer be returnable to Inwood Office invironments.

replacement parts

Contact Inwood Customer Service for item numbers and pricing on replacement parts.

dimensions

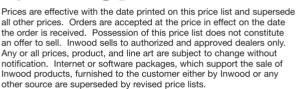
All dimensions referenced in this book are nominal.

terms

1% 15 days, 30 days net.

Payments are accepted in US Dollars. Payment is also accepted by Visa & Mastercard credit cards, and is posted prior to shipment. When payment is made with a credit card, no additional discounts may be taken.





minimum order \$10 US Dollars list price.

standard special upcharges

Inwood Office invironments provides the following standard special modifications to its product. Simply specify the request and add the associated price to list.

to make standard top size shorter or narrower	\$248
to change file drawer pedestal in desks, credenzas	
and modular cabinets to box drawers	\$218
to change 2 box drawers in desk to file drawer	\$140
to change position of file drawer in desks	\$106
to add locks where not standard	
¬ box, file drawer or center drawer	\$56
¬ hinged door, single	\$56
¬ hinged door, double	
to key items alike from factory per unit	
to add extra lock per set (including set of keys)	
extra set of keys (two)	
to add grommets in any special location	
to move standard placement of grommet on unit	
grommets (cover only)	
to add extra shelf for bookcase	
to make shelves solid wood (per shelf)	
for typing height return	\$197
for non-standard Inwood pulls	A- 4
(to change to another series per unit)	\$/1
special finishes (6 item minimum)	
¬ non-Inwood finishes	
¬ standard Inwood finishes	15%



ashton 800 series specifications

materials:

All wood is thoroughly air and kiln dried to a moisture content not to exceed 8% at the time of assembly.

veneers:

All exposed surfaces are plain sliced American Black Walnut. Veneers are carefully book-matched and balanced. All drawer fronts, doors, end panels, and modesty panels are vertical grain.

top work surfaces:

Laminate tops are 1 1/4", 3-ply construction; consisting of a high-pressure laminate work surface and a 45 lb density flake board core. The under side of the top has a smooth surface Gator-Ply backing sheet. Top rims are laminate self-edge on all four sides.

modesty panels:

3/4" thick, 3-ply construction with a vertical Walnut book matched veneer on exposed surfaces and a 45 lb density flake board core. Available modesty panels options are full to the floor or 3/4 modesty panels.

construction:

Uses a mortise and tenon and glue to join panels and modesty panels. All joints are reinforced with glue blocks. All pedestals have a box drawer and file drawer, with side route finger drawer pulls. Each pedestal has a lock and is keyed alike.

drawers:

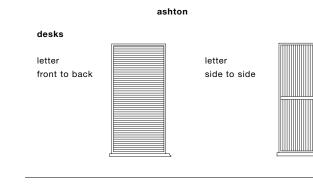
Drawer fronts are 3/4" thick, 3-ply construction with vertical book matched Walnut or Oak veneer. Drawer edges are veneered on top and sides with matching Walnut or Oak. All drawer sides and backs are plywood, dovetailed front and back with 3-ply drawer bottoms. Drawer bottoms are framed on four sides and stapled from the bottom side. Drawer interiors are finished with a clear coat sealer to prevent swelling or shrinkage. Box drawers have a high grade Sterling metal ball-bearing drawer suspension. File drawers have a high grade Sterling metal ball bearing full progressive suspension and are equipped with metal rods for hanging file folders. All drawers have smooth quiet operation. NOTE: Optional center drawers available.

locking:

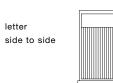
Each pedestal has its own lock and is keyed alike on each unit. Each unit is equipped with two keys. Units may be keyed alike in groups (per office, if requested) for an additional charge of \$31 list per unit.

finish:

All Inwood finishes are catalyzed varnish and have excellent durability. Our multi-step satin finishes leave an open grain natural look to the furniture, and is available in the following finishes: (25C) cherry, (25M) mahogany, (4L) dark mahogany and (3L) walnut.








lateral files

letter




asht 800





letter/legal combination





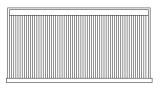
legal side to side



letter side to side



legal side to side

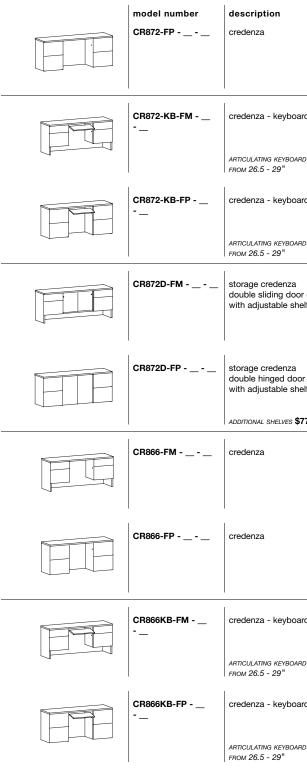




unit identification (type), top dimension - chassis option - chassis & top finish

		model number F872-FM	description double pedestal desk	d w h 36 72 29	freight class 125	list \$ zone 1 1,946	list \$ zone : 2,100
				APPROACH: 7'' KNEESPACE: 40''	cwt 295 lb cu ft 53		
		F872-FP	double pedestal desk	36 72 29 APPROACH: 7'' KNEESPACE: 40''	class 125 cwt 415 lb cu ft 53	2,595	2,806
-		F866-FM	double pedestal desk	36 66 29 APPROACH: 7'' KNEESPACE: 34''	class 125 cwt 300 lb cu ft 48	1,939	2,096
		F866-FP	double pedestal desk	36 66 29 APPROACH: 7'' KNEESPACE: 34''	class 125 cwt 405 lb cu ft 48	2,588	2,795
-		F86630-FM	double pedestal desk	30 66 29 KNEESPACE: 34''	class 125 cwt 290 lb cu ft 40	1,804	1,949
		F86630-FP	double pedestal desk	30 66 29 KNEESPACE: 34''	class 125 cwt 395 lb cu ft 40	2,289	2,472
-		F860-FM	double pedestal desk	30 60 29 Approach: 6'' KNEESPACE: 28''	class 125 cwt 245 lb cu ft 40	1,601	1,728
		F860-FP	double pedestal desk	30 60 29 Approach: 6'' KNEESPACE: 34''	class 125 cwt 335 lb cu ft 40	2,085	2,252
-	FF	CR872-FM	credenza	20 72 29 KNEESPACE: 31.5''	class 125 cwt 230 lb cu ft 28	1,508	1,628
	top	P laminate top	ashton full modesty panel and 3/4 di full to the floor pedestal and	rawer pedestal (FM) (full modesty panel (F	or P)		

\$191 list upcharge for (TH) Typing Height



 Iaminate tops only
 3L-P
 walnut / laminate

 4L-P
 dark mahogany on walnut / laminate

 25M-P
 mahogany on walnut / laminate

 25C-P
 cherry on walnut / laminate

edge

G

ashton ⁸⁰⁰



	d	w	h	freig	ht	list \$ zon	e 1 list \$ z	one 2
		72 SPACE: \$		class cwt cu ft	275 lb	2,023	2,185	
pard		72 space: 3		class cwt cu ft	225 lb	1,809	1,955	
ARD HEIGHT ADJUSTMENT								
pard		72 space: 3			125 285 lb 28	2,324	2,509	
ARD HEIGHT ADJUSTMENT								
l or center helf	20	72	29	class cwt cu ft	265 lb	1,879	2,027	
bor center helf	20	72	29	class cwt cu ft	315 lb	2,497	2,697	
\$77 EACH	 			 		1		
	20	66	29	class cwt cu ft	210 lb	1,350	1.483	
	20	66	29	class cwt cu ft	260 lb	1,840	1,987	
pard		66 SPACE: 2		class cwt cu ft	225 lb	1,653	1,810	
ARD HEIGHT ADJUSTMENT								
pard		66 SPACE: 2			125 270 lb 26	2,142	2,313	
ARD HEIGHT ADJUSTMENT								

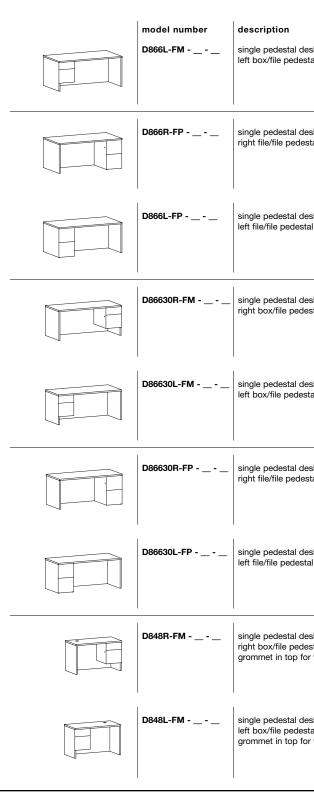


unit identification (type), top dimension - chassis option - chassis & top finish

800 series ashton

	model number	description	d	w	h	freight	list \$ zone 1	list \$ zone
	CR866D-FM	storage credenza double sliding door center with adjustable shelf	20	66	29	class 125 cwt 250 lb cu ft 26	1,721	1,859
	CR866D-FP	storage credenza double hinged door center with adjustable shelf	20	66	29	class 125 cwt 268 lb cu ft 26	2,313	2,499
		ADDITIONAL SHELVES \$77 EACH						
	D872R-FM	single pedestal desk right box/file pedestal	36	72	29	class 125 cwt 270 lb cu ft 53	1,773	1,914
	D872L-FM	single pedestal desk left box/file pedestal	36	72	29	class 125 cwt 270 lb cu ft 53	1,773	1,914
	D872R-FP	single pedestal desk right file/file pedestal	36	72	29	class 125 cwt 290 lb cu ft 53	2,153	2,323
	D872L-FP	single pedestal desk left file/file pedestal	36	72	29	class 125 cwt 290 lb cu ft 53	2,153	2,323
	D872R-FP3D	single pedestal desk right box/box/file pedestal	36	72	29	class 125 cwt 290 lb cu ft 53	2,371	2,561
	D872L-FP3D	single pedestal desk left box/box/file pedestal	36	72	29	class 125 cwt 290 lb cu ft 53	2,371	2,561
	D866R-FM	single pedestal desk right box/file pedestal	36	66	29	class 125 cwt 260 lb cu ft 48	1,755	1,896
top	P laminate top	ashton full modesty panel and 3	4/4 drawer p	odostr				

\$191 list upcharge for (TH) Typing Height



 Iaminate tops only
 3L-P
 walnut / laminate

 4L-P
 dark mahogany on walnut / laminate

 25M-P
 mahogany on walnut / laminate

 25C-P
 cherry on walnut / laminate

edge

G

ashton ⁸⁰⁰

| laminate self edge top, veneer chassis, veneer drawer fronts



	d	w	h	freig	ht	list \$ zone 1	list \$ zone 2
esk stal	36	66	29	class cwt cu ft	260 lb	1,755	1,896
esk stal	36	66	29	class cwt cu ft	280 lb	2,133	2,305
esk tal	36	66	29	class cwt cu ft	280 lb	2,133	2,305
esk estal	30	66	29	class cwt cu ft	245 lb	1,450	1,566
esk stal	30	66	29	class cwt cu ft	245 lb	1,450	1,566
esk stal	30	66	29	class cwt cu ft	265 lb	1,828	1,975
esk tal	30	66	29	class cwt cu ft	265 lb	1,828	1,975
esk estal or wire management	24 KNEESI	48 PACE: 3	29 0''	class cwt cu ft	150 lb	1,114	1,202
esk stal or wire management	24 KNEESI	48 PACE: 3	29 0''	class cwt cu ft	150 lb	1,114	1,202



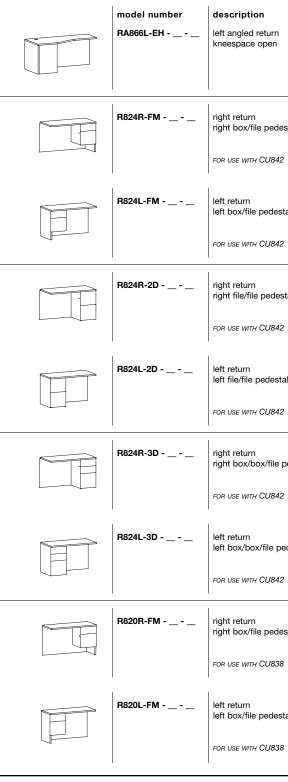
F872-FM-25M-P

unit identification (type), top dimension - chassis option - chassis & top finish

800 series ashton

D848R-Fi	P single pedestal de right box/box/file	pedestal	wh 4829 SPACE: 30''	freight class 125 cwt 225 lb cu ft 24	list \$ zone 1 1,482	list \$ zone 2 1,602
D848L-FF	left box/box/file p	pedestal	48 29 SPACE: 30''	class 125 cwt 225 lb cu ft 24	1,482	1,602
BT866R -	bullet top desk - 1	right 36	66 29	class 125 cwt 140 lb cu ft 8	1,399	1,510
BT866L -	bullet top desk- ie	eft 36	66 29	class 125 cwt 140 lb cu ft 8	1,399	1,510
PT866R -	"p" top desk- righ	nt 40	66 29	class 125 cwt 165 lb cu ft 8	1,420	1,534
PT866L -	"p" top desk- left	40	66 29	class 125 cwt 165 lb cu ft 8	1,420	1,534
	angled corner	42	42 29	class 125 cwt 168 lb cu ft 7	1,549	1,672
CU838	angled corner	38	38 29	class 125 cwt 150 lb cu ft 7	1,402	1,514
RA866R-I	EH right angled return kneespace open	n 30	66 29	class 125 cwt 140 lb cu ft 8	1,630	1,762
top P lamin	nate top ashton full mod	lesty panel and 3/4 drawer p le floor pedestal and full moc	edestal (FM) c	or.		

returns custom length return sizes are available up to 65" with the grain direction running lengthwise (opposite the desk grain), add \$410 list and specify length.



 Iaminate tops only
 3L-P
 walnut / laminate

 4L-P
 dark mahogany on walnut / laminate

 25M-P
 mahogany on walnut / laminate

 25C-P
 cherry on walnut / laminate

ashton ⁸⁰⁰

edge

G

| laminate self edge top, veneer chassis, veneer drawer fronts



	d	w	h	freig	ht	list \$ zone 1	list \$ zone 2
	30	66	29	class cwt cu ft	140 lb	1,630	1,762
estal 2	24	48	29	class cwt cu ft	140 lb	1,089	1,176
stal 2	24	48	29	class cwt cu ft	140 lb	1,089	1,176
stal 2	24	48	29	class cwt cu ft	140 lb	1,240	1,338
tal 2	24	48	29	class cwt cu ft	140 lb	1,240	1,338
pedestal 2	24	48	29	class cwt cu ft	140 lb	1,375	1,485
edestal 2	24	48	29	class cwt cu ft	140 lb	1,375	1,485
estal 8	20	48	29	class cwt cu ft	120 lb	1,022	1,103
stal 8	20	48	29	class cwt cu ft	120 lb	1,022	1,103

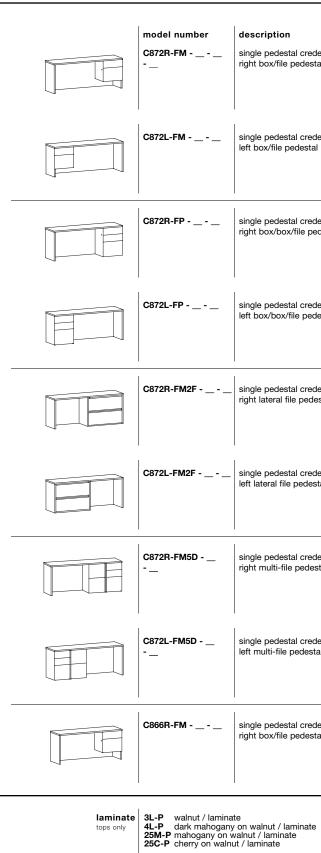


unit identification (type), top dimension - chassis option - chassis & top finish - top material

800 series ashton

		'						
	model number R820R-2D	description right return right file/file pedestal	d 20	w 48	h 29	freight class 125 cwt 120 lb cu ft 21	list \$ zone 1 1,173	list \$ zone 2 1,267
	R820L-2D	гоя use wiтн CU838 left return left file/file pedestal	20	48	29	class 125 cwt 120 lb cu ft 21	1,173	1,267
	R820R-3D	right return right box/box/file pedestal	20	48	29	class 125 cwt 120 lb cu ft 21	1,308	1,413
	R820L-3D	FOR USE WITH CU838 left return left box/box/file pedestal FOR USE WITH CU838	20	48	29	class 125 cwt 120 lb cu ft 21	1,308	1,413
	R848REH-FM 	right return right box/file pedestal FOR USE WITH SINGLE PEDESTAL DESKS	24	48	29	class 125 cwt 145 lb cu ft 25	1,217	1,315
	R848LEH-FM 	left return left box/file pedestal FOR USE WITH SINGLE PEDESTAL DESKS	24	48	29	class 125 cwt 145 lb cu ft 25	1,217	1,315
	R848REH-FP	right return right box/box/file pedestal FOR USE WITH SINGLE PEDESTAL DESKS	24	48	29	class 125 cwt 165 lb cu ft 25	1,504	1,624
	R848LEH-FP	left return left box/box/file pedestal FOR USE WITH SINGLE PEDESTAL DESKS	24	48	29	class 125 cwt 165 lb cu ft 25	1,504	1,624
0	B848EH	bridge kneespace open	20	48	29	class 125 cwt 65 lb cu ft 3	448	484
top	P laminate top	ashton full modesty panel and 3/4 dra full to the floor pedestal and fu \$191 list upcharge for (TH) Typing Heig	ill moc				1	

returns custom length return sizes are available up to 65" with the grain direction running lengthwise (opposite the desk grain), add \$410 list and specify length.



edge



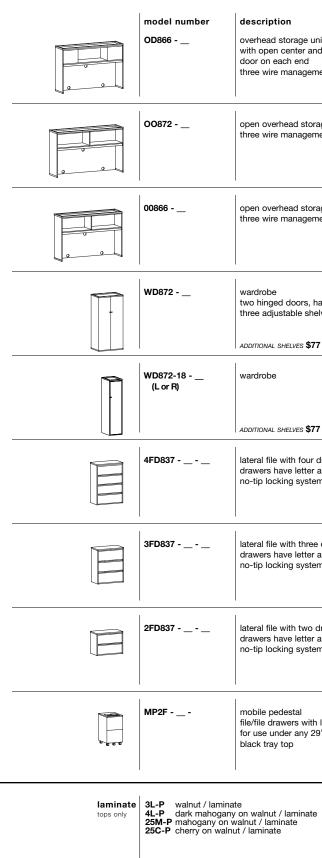
	d	w	h	freig	ht	list \$ zone 1	list \$ zone 2
redenza estal	20	72	29	class cwt cu ft	215 lb	1,346	1,454
redenza stal	20	72	29	class cwt cu ft	215 lb	1,346	1,454
redenza pedestal	20	72	29	class cwt cu ft	225 lb	1,633	1,764
redenza pedestal	20	72	29	class cwt cu ft	225 lb	1,633	1,764
redenza edestal	20	72	29	class cwt cu ft	295 lb	1,971	2,131
redenza destal	20	72	29	class cwt cu ft	295 lb	1,971	2,131
redenza destal	20	72	29	cu ft	295 lb	2,020	2,152
redenza estal	20	72	29	class cwt cu ft	295 lb	2,020	2,152
redenza estal	20	66	29		125 205 lb 26	1,329	1,435



unit identification (type), top dimension - chassis option - chassis & top finish

800 series ashton

		model number C866L-FM	description single pedestal credenza	d 20	w 66	h 29	freight class 125	list \$ zone 1 1,329	list \$ zone 2 1,435
			left box/file pedestal				cwt 205 lb cu ft 26		
-		C866R-FP	single pedestal credenza right box/box/file pedestal	20	66	29	class 125 cwt 215 lb cu ft 26	1,617	1,746
		C866L-FP	single pedestal credenza left box/box/file pedestal	20	66	29	class 125 cwt 215 lb cu ft 26	1,617	1,746
-		WH66	66" wide wall hung unit overhead four hinged doors	16	66	16	class 125 cwt 110 lb cu ft 13	1,805	1,939
-		WH48	48" wide wall hung unit overhead three hinged doors	16	48	16	class 125 cwt 90 lb cu ft 10	1282	1348
-		WH36	36" wide wall hung unit overhead two hinged doors	16	36	16	class 125 cwt 75 lb cu ft 7	839	906
-		OU872	overhead storage unit four touch-latch hinged doors three wire management grommets	17 OPEN	71 ING: 25.	43.25 6''	class 125 cwt 190 lb cu ft 38	2,213	2,382
-		OU866	overhead storage unit four touch-latch hinged doors three wire management grommets	17 <i>OPEN</i>	65 ING: 25.	43.25 6''	class 125 cwt 180 lb cu ft 38	2,138	2,304
-	e e	OD872	overhead storage unit with open center and one touch-latch door on each end three wire management grommets	17 OPEN	71 wg: 25.	43.25 6''	class 125 cwt 185 lb cu ft 40	1,997	2,105
	top	P laminate top	ashton full modesty panel and 3/4 dra full to the floor pedestal and fu	ill moc					
	edge		\$191 list upcharge for (TH) Typing Heig returns custom length return sizes are lengthwise (opposite the desk	-	blaum	to GE			





e unit and one touch-latch d ement grommets	d 17 OPENII	w 65 vg: 25.0	h 43.5 6''	freig class cwt cu ft	125 175 lb	list \$ zone 1 1,854	list \$ zone 2 2,004
torage unit ement grommets	17 OPENII	71 vg: 25.0	43.5 6''	class cwt cu ft	180 lb	1,604	1,781
torage unit ement grommets	17 OPENII	65 vg: 25.0	43.5 6''	class cwt cu ft	170 lb	1,588	1,716
s, hanging rod and shelves \$77 _{EACH}	24 Inside 21	36 DIMENS 33		class cwt cu ft	275 lb	3,100	3,349
\$77 EACH	24 Inside 21	18 <i>DIMENS</i> 16.5		class cwt cu ft	170 lb	2,230	2,442
ur drawers er and legal capacity stem	20	36	54.75	class cwt cu ft	265 lb	3,504	2,674
ree drawers er and legal capacity stem	20	36	46	class cwt cu ft	240 lb	2,070	2,230
ro drawers er and legal capacity stem	20	36	29	class cwt cu ft	160 lb	1,457	1,605
vith locking casters v 29" surface	18.8	15.6	27.3	class cwt cu ft	75 lb	901	974



unit identification (type), top dimension - chassis option - chassis & top finish

800 series ashton

model number

description

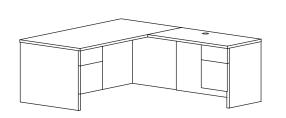
M872R-EHFM - _ - _ executive "I" unit

 model number MP3D	description mobile pedestal box/box/file drawers with locking casters for use under any 29" surface black tray top	d 18.8	w 15.6	h 27.3	freig class cwt cu ft	125 75 lb	list \$ zone 1 1,068	list \$ zone 2 1,152
CRP848FM	computer printer stand one fixed shelf ADD \$151 LIST AND SPECIFY FOR LOCKING DUAL WHEEL CASTERS FOR UNIT HEIGHT OF 26.25" ADD \$96 LIST AND SPECIFY FOR LOCKING DUAL WHEEL CASTERS FOR UNIT HEIGHT OF 28.25"	24 KNEESI	48 PACE: 4	26.25 5''	class cwt cu ft	145 lb	1,320	1,427
CRP848FM-29 	computer printer stand one fixed shelf	24 KNEESI	48 PACE: 4	29 5''	class cwt cu ft	145 lb	1,320	1,427
CRP836FM	computer printer stand one fixed shelf AdD \$151 LIST AND SPECIFY FOR LOCKING DUAL WHEEL CASTERS FOR UNIT HEIGHT OF 26.25" ADD \$96 LIST AND SPECIFY FOR LOCKING DUAL WHEEL CASTERS FOR UNIT HEIGHT OF 28.25"	24 KNEESI	36 PACE: 3	26.25 3''	class cwt cu ft	115 lb	930	1,004
CRP836FM-29 	computer printer stand one fixed shelf	24 KNEESI	36 PACE: 3	29 3''	class cwt cu ft	115 lb	930	1,004
LT848	coffee table	18	48	15		150 kd 65 lb 6	703	761
LT830	lamp table CAN SHIP UPS	18	30	22		150 kd 60 lb 3	483	534

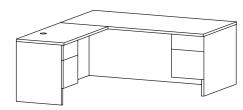
ashton full modesty panel and 3/4 drawer pedestal (FM) or full to the floor pedestal and full modesty panel (FP).

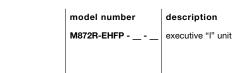
returns custom length return sizes are available up to 65" with the grain direction running lengthwise (opposite the desk grain), add \$410 list and specify length.

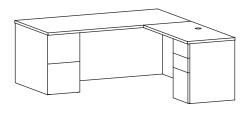
\$191 list upcharge for (TH) Typing Height



model number description M872L-EHFM - ___ executive "I" unit







 Iaminate
 3L-P
 walnut / laminate

 tops only
 4L-P
 dark mahogany on walnut / laminate

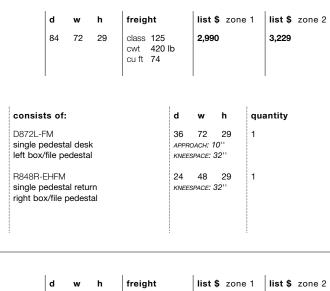
 25M-P
 mahogany on walnut / laminate

 25C-P
 cherry on walnut / laminate

top

edge

P laminate top



	u	vv		neig	m		iist c	20116	'	Ποιφ	20116 2
	84	72	29	class cwt cu ft	420 I	b	2,990)		3,229	
consist	ts of:					d	w	h	qua	antity	
D872R-F single po right box	edesta						72 асн: 1 расе: 3		1		
R848L-E single pe left box/	edesta					24 ĸneesi	48 PACE: 3	29 92''	1		

	d	w	h	freig	ht		list \$	s zone	1	list \$	zone 2
	84	72	29	class cwt cu ft	460 I	b	3,657			3,947	
consist						d	w	h		antity	
D872L-F single pe left file/f	edesta						72 асн: 10 расе: 3		1		
R848R-E single po right bo	edesta					24 ĸnees	48 PACE: 3	29 2''	1		



unit identification (type), top dimension - chassis option - chassis & top finish - top material

returns custom length return sizes are available up to 65" with the grain direction running lengthwise (opposite the desk grain), add \$410 list and specify length.

ashton 800 series

model num M872L-EHFF	er description executive "I" unit	dwhfreight847229class 12cwt46cu ft74	25 3,657 3,947		model numberdescriptionM866R-EHFPexecutive "I" unit
		consists of: D872R-FP single pedestal desk right file/file pedestal R848L-EHFP single pedestal return left box/box/file pedestal	d w h quantity 36 72 29 1 APPROACH: 10'' 1 KNEESPACE: 32'' 1 24 48 29 1 KNEESPACE: 32'' 1		
model num M866R-EHFN	er description	dwhfreight846629class 12cwt40cu ft69	25 2,973 3,212 05 lb		model numberdescriptionM866L-EHFPexecutive "I" unit
		consists of: D866L-FM-P single pedestal desk left box/file pedestal R848R-EHFM-P single pedestal return right box/file pedestal	d w h quantity 36 66 29 1 APPROACH: 10'' KNEESPACE: 26'' 24 48 29 KNEESPACE: 32''		
model numl M866L-EHFN	er description	d w h freight 84 66 29 class 12 cwt 40 cu ft 69	25 2,973 3,212 05 lb		model number description M86630R-EHFM executive "I" unit
		consists of: D866R-FM-P single pedestal desk right box/file pedestal R848L-EHFM-P single pedestal return left box/file pedestal	d w h quantity 36 66 29 1 APPROACH: 10'' KNEESPACE: 26'' 24 48 29 KNEESPACE: 32''		
top P laminate	top ashton full modesty panel an full to the floor pedes \$191 list upcharge for (TH) Typ			lamina tops only	

edge

G

d w h



consists of:	d w h quanti	ty
D866L-FP single pedestal desk left file/file pedestal	36 66 29 1 APPROACH: 10'' KNEESPACE: 26''	
R848R-EHFP single pedestal return right box/box/file pedestal	24 48 29 1 KNEESPACE: 32''	

freight

84 66 29 class 125 cwt 450 lb cu ft 69

	d 84	w 66	h 29	freig class cwt cu ft	lb	list \$ 3,637	zone	1	list \$ 3,929	zone 2
consist	s of:				d	w	h	qua	antity	
D866R-F single pe right file,	edesta					66 асн: 10 расе: 2		1		
R848L-E single pe left box/	edesta				24 ĸnees	48 PACE: 3	29 2''	1		

d	w	h	freight	list \$ zone 1	list \$ zone 2
78	66	29	class 125 cwt 395 lb cu ft 65	2,667	2,881

consists of:	d	w	h	quantity
D86630L-FM single pedestal desk left box/file pedestal	30 KNEES	66 SPACE: 2	29 26''	1
R848R-EHFM single pedestal return right box/file pedestal	24 KNEES	48 SPACE: 5	29 32''	1




unit identification (type), top dimension - chassis option - chassis & top finish - top material

returns custom length return sizes are available up to 65" with the grain direction running lengthwise (opposite the desk grain), add \$410 list and specify length.

ashton 800 series laminat

	number description DL-EHFM executive "I" unit	dwhfreight786629class 12cwt39cu ft65	25 2,667 2,881 95 lb	model numberdescriptionMA866R-EHFMexecutive "I" unit
		consists of: D86630R-FM single pedestal desk right box/file pedestal R848L-EHFM single pedestal return left box/file pedestal	d w h quantity 30 66 29 1 <i>KNEESPACE:</i> 26'' 1 24 48 29 1 <i>KNEESPACE:</i> 32'' 1	
	number description R-EHFP executive "I" unit	d w h freight 78 66 29 class 12 cwt 44 cu ft 65	25 3,332 3,599 10 lb	model numberdescriptionMA866L-EHFMexecutive "I" unit
		consists of: D86630L-FP single pedestal desk left file/file pedestal R848R-EHFP single pedestal return right box/box/file pedestal	d w h quantity 30 66 29 1 <i>KNEESPACE:</i> 26'' 1 <i>KNEESPACE:</i> 32'' 1	
	number description DL-EHFP executive "I" unit	d w h freight 78 66 29 class 12 cwt 44 cu ft 65	25 3,332 3,599 10 lb	model number description MA866R-EHFP executive "I" unit
		consists of: D86630R-FP single pedestal desk right file/file pedestal R848L-EHFP single pedestal return left box/box/file pedestal	d w h quantity 30 66 29 1 <i>KNEESPACE:</i> 26'' 1 <i>KNEESPACE:</i> 32''	
top P lam	ashton full modesty panel an full to the floor pedest \$191 list upcharge for (TH) Typ			laminate 3L-P walnut / laminate tops only 4L-P dark mahogany on walnut / laminate 25M-P mahogany on walnut / laminate 25C-P cherry on walnut / laminate

edge



consists of:	d	w	h	quantity
D866R-FM single pedestal desk right box/file pedestal		66 DACH: 1 SPACE: 3	-	1
RA866L-EH left angled return closed end support open kneespace	30 ĸnee	66 SPACE: 4	29 46''	1

d	w	h	freight	list \$ zone 1	list \$ zone 2
102	66	29	class 125 cwt 410 lb cu ft 54	3,763	4,067

consists of:	d w h quantit
D866L-FP single pedestal desk left file/file pedestal	36 66 29 1 APPROACH: 10'' KNEESPACE: 30''
RA866R-EH right angled return closed end support open kneespace	30 66 29 1 KNEESPACE: 46''



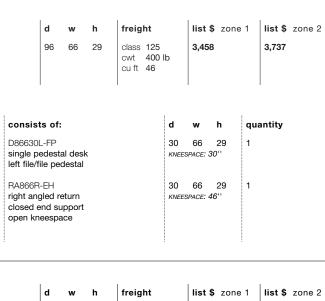
unit identification (type), top dimension - chassis option - chassis & top finish - top material

returns custom length return sizes are available up to 65" with the grain direction running lengthwise (opposite the desk grain), add \$410 list and specify length.

ashton 800 series

model numberdescriptionMA866L-EHFPexecutive "I" unit	d w h freight list \$ zone 1 list \$ zone 2 102 66 29 class 125 cwt 450 lb cu ft 54 3,763 4,067	model numberdescriptionMA86630R-EHFPexecutive "I" unit
	consists of:dwquantityD866R-FM3666291single pedestal desk right file/file pedestalAPPROACH: 10'' KNEESPACE: 30''1RA866L-EH3066291left angled return closed end support open kneespaceNNEESPACE: 46''1	
model numberdescriptionMA86630R-EHFMexecutive "I" unit	d w h freight list \$ zone 1 list \$ zone 2 96 66 29 class 125 cwt 400 lb cu ft 46 3,080 3,328	model numberdescriptionMA86630L-EHFPexecutive "I" unit
	consists of:dwquantityD86630L-FM single pedestal desk left box/file pedestal306629 xNEESPACE: 30''1RA866R-EH right angled return closed end support open kneespace306629 	
model numberdescriptionMA86630L-EHFMexecutive "I" unit	d w h freight list \$ zone 1 list \$ zone 2 96 66 29 class 125 cwt 400 lb cu ft 46 3,080 3,328	model numberdescriptionMAB866R-EHexecutive "I" unit
	consists of:dwhquantityD86630R-FM single pedestal desk right box/file pedestal306629 RNEESPACE: 30''1RA866L-EH left angled return closed end support open kneespace306629 	
top P laminate top ashton full modesty pa full to the floor \$191 list upcharge for (nel and 3/4 drawer pedestal (FM) or pedestal and full modesty panel (FP). FH) Typing Height	laminate 3L-P walnut / laminate tops only 4L-P dark mahogany on walnut / laminate 25M-P mahogany on walnut / laminate 25C-P cherry on walnut / laminate

edge



	a	w	n	Treig	πτ		list a	zone	1	list ə	zone	2
	96	66	29	class cwt cu ft	125 400 I 46	b	3,458	ł		3,737		
consist	s of:					d	w	h	qua	antity		
D866301 single pe right file	edesta					30 ĸnees	66 PACE: 3	29 0''	1			
RA866L- left angl closed e open kn	ed retu end sup	oport				30 KNEES	66 PACE: 4	29 6''	1			

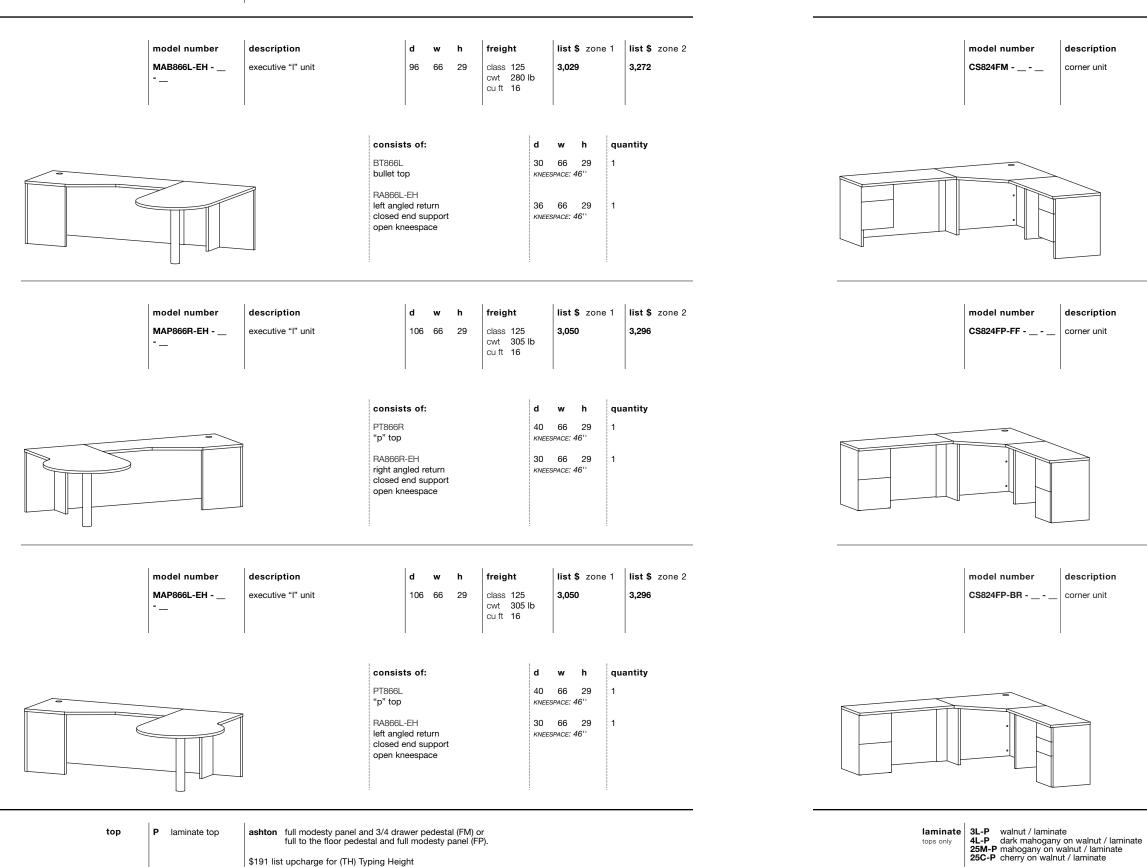
d	w	h	freight	list \$ zone 1	list \$ zone 2
96	66	29	class 125 cwt 280 lb cu ft 16	3,029	3,272

consists of:	d w h	quantity
BT866R bullet top	30 66 29 KNEESPACE: 46''	1
RA866R-EH right angled return closed end support open kneespace	30 66 29 KNEESPACE: 46''	1



unit identification (type), top dimension - chassis option - chassis & top finish - top material

ashton 800 series



returns custom length return sizes are available up to 65" with the grain direction running lengthwise (opposite the desk grain), add \$410 list and specify length.

ashton ⁸⁰⁰

edge



	d	w	h	freight		list	\$ zon	e 1	list \$ zone 2
	90	90	29	class 125 cwt 425 cu ft 50	5 5 lb	3,727			4,024
consis	ts of:				d	w	h	qu	antity
CU842 corner u	ınit				42	42	29	1	
R824L-F single p left box/	edesta				24	48	29	1	
R824R-I single p right bo	edesta				24	48	29	1	

	d 90	w 90	h 29	freig class cwt cu ft	lb	list \$ zone 1 4,029			list \$ 4,348	zone 2
consist	ts of:				d	w	h	qua	antity	
CU842 corner u	init				42	42	29	1		
R824L-2 single pe left file/f	edesta		'n		24	48	29	1		
R824R-2 single pe right file	edesta				24	48	29	1		

d	w	h	freight	list \$ zone 1	list \$ zone 2
90	90	29	class 125 cwt 435 lb cu ft 50	4,164	4,495

consists of:	d	w	h	quantity
CU842 corner unit	42	42	29	1
R824R-3D single pedestal return right box/box/file pedestal	24	48	29	1
R824L-2D single pedestal return left file/file pedestal	24	48	29	1



unit identification (type), top dimension - chassis option - chassis & top finish - top material

returns custom length return sizes are available up to 65" with the grain direction running lengthwise (opposite the desk grain), add \$410 list and specify length.

	I			
model number CS824FP-BL	description	d w h freight 90 90 29 class 125 cwt 435 cu ft 50	5 lb	model numberdescriptionCS820FP-BRcorner unit
		consists of: CU842 corner unit R824L-3D single pedestal return left box/box/file pedestal R824R-2D single pedestal return right file/file pedestal	d w h quantity 42 42 29 1 24 48 29 1 24 48 29 1	
model number CS820FM	-	dwhfreight868629class125cwt380cu ft50	0 lb	model numberdescriptionCS820FP-BLcorner unit
		consists of: CU838 corner unit R820L-FM single pedestal return left box/file pedestal R820R-FM single pedestal return right box/file pedestal	d w h quantity 38 38 29 1 20 48 29 1 20 48 29 1	
model number CS820FP-FF		d w h freight 86 86 29 class 125 cwt 390 cu ft 50	0 lb	model numberdescriptionUM872R-EHFMexecutive "u" unit
		consists of: CU838 corner unit R820L-2D single pedestal return left file/file pedestal R820R-2D single pedestal return right file/file pedestal	d w h quantity 38 38 29 1 20 48 29 1 20 48 29 1	
top P laminate top	ashton full modesty panel an full to the floor pedes \$191 list upcharge for (TH) Ty			 Iaminate 3L-P walnut / laminate tops only 4L-P dark mahogany on walnut / laminate 25M-P mahogany on walnut / laminate 25C-P cherry on walnut / laminate

256

edge

G



	d 86	w 86	h 29	freight class 125 cwt 390 cu ft 50		list 9 3,883	\$zone 3	1	list \$ 4,194	zone 2
consist	ts of:				d	w	h	qua	antity	
CU838 corner u	init				38	38	29	1		
R820R-3 single pe right box	edesta				20	48	29	1		
R820L-2 single pe left file/f	edesta		n		20	48	29	1		

	d 86	w 86	h 29	freig class cwt cu ft	b	list \$ zone 1 3,883			list \$ 2 4,194	zone 2
consis	ts of:				d	w	h	qua	antity	
CU838 corner u	init				38	38	29	1		
R820L-3 single p left box/	edesta				20	48	29	1		
R820R-2 single p right file	edesta				20	48	29	1		

d	w	h	freight	list \$ zone 1	list \$ zone 2
104	72	29	class 125 cwt 510 lb cu ft 82	3,567	3,852

consists of:	d w h	quantity
D872L-FM	36 72 29	1
single pedestal desk	APPROACH: 10"	
left box/file pedestal	KNEESPACE: 35"	
B848-EH	20 48 29	1
bridge with open kneespace	KNEESPACE: 48"	
C872B-FM	20 72 29	1
single pedestal credenza	KNEESPACE: 32"	
right box/file pedestal		

ashton 800



unit identification (type), top dimension - chassis option - chassis & top finish - top material

ashton 800 series

					<u> </u>		
model number UM872L-EHFM - 	description executive "u" unit	104 72 29 0	-	list \$ zone 1 list \$ zone 3,567 3,852	2		model number description UM872R-EHFM2F executive "u" unit
	D8 sing B8 briv C8 sin	nsists of: 72R-FM gle pedestal desk nt box/file pedestal 48-EH dge with open kneespace 72L-FM gle pedestal credenza box/file pedestal	APPRC KNEES 20 KNEES 20	w h quantity 72 29 1 DACH: 10" 1 SPACE: 35" 1 48 29 1 SPACE: 48" 1 72 29 1 SPACE: 32" 1			
model number UM872R-EHFP - ⁻	description executive "u" unit	104 72 29 0	freight class 125 cwt 610 lb cu ft 82	list \$ zone 1 list \$ zone 4,234 4,571	2		model number description UM872L-EHFM2F executive "u" unit
	D8 sin left B8 briv C8 sin	nsists of: 72L-FP gle pedestal desk file/file pedestal 48-EH dge with open kneespace 72R-FP gle pedestal credenza tt box/box/file pedestal	APPRO KNEES 20 KNEES 20	w h quantity 72 29 1 DACH: 10" 1 SPACE: 35" 1 48 29 1 SPACE: 48" 1 72 29 1 SPACE: 32" 1			
model number UM872L-EHFP - 	description executive "u" unit	104 72 29 0	freight class 125 cwt 610 lb cu ft 82	list \$ zone 1 ist \$ zone 4,234 4,571	2		model number description UM872R-EHFP2F executive "u" unit
	D8 sin rigl B8 bri C8 sin	nsists of: 72R-FP gle pedestal desk nt file/file pedestal 48-EH dge with open kneespace 72L-FP gle pedestal credenza box/box/file pedestal	KNEES 20 KNEES 20	w h quantity 72 29 1 5PACE: 35'' 1 48 29 1 SPACE: 48'' 1 72 29 1 SPACE: 48'' 1 SPACE: 32'' 1			
top P laminate top edge G	ashton full modesty panel and 3/ full to the floor pedestal a \$191 list upcharge for (TH) Typing returns custom length return size lengthwise (opposite the o	Height		ction running h.		laminate tops only	3L-P walnut / laminate 4L-P dark mahogany on walnut / laminate 25M-P mahogany on walnut / laminate 25C-P cherry on walnut / laminate

258



	d	w	h	freight		list \$	S zone	e 1	list \$	zone
	104	72	29	class 125 cwt 680 cu ft 82	lb	4,192	2		4,529	
consis	ts of:				d	w	h	qua	antity	
D872L-f single p left box	edesta				1	72 DACH: 7 PACE: 3		1		
B848-El bridge v		en kn	eespac	e	20 ĸnees	48 PACE: 4	29 !8''	1		
C872R- single p	edesta	l crec			20 ĸnees	72 PACE: 1	29 4.5''	1		
right late	eral file	e pede	estal		-			:		
right lat	eral file	e pede	h	freight	! 	list	s zone	e 1	list \$	zone
right lat		·		freight class 125 cwt 680 cu ft 82	lb	list \$ 4,192		e 1	list \$ 4,529	zone
consis	d 104	w	h	class 125 cwt 680	lb					zone
	d 104 ts of: FM	• • 72	h 29	class 125 cwt 680	d 36 APPRC		h 29		4,529	zone
consis D872R- single p	d 104 ts of: FM vedesta x/file p	w 72 Il desi	h 29 Kal	class 125 cwt 680 cu ft 82	d 36 APPRC KNEES 20	4,19 w 72 _{DACH:} 7	h 29 55'' 29	qua	4,529	zone

d	w	h	freight	list \$ zone 1	list \$ zone 2
104	72	29	class 125 cwt 715 lb cu ft 82	4,790	5,176

consists of:	d w h	quantity
D872L-FP3D single pedestal desk left box/box/file pedestal	36 72 29 Approach: 7'' KNEESPACE: 35''	1
B848-EH bridge with open kneespace	20 48 29 KNEESPACE: 48''	1
C872R-FM2F single pedestal credenza right lateral file pedestal	20 72 29 KNEESPACE: 14.5''	1



unit identification (type), top dimension - chassis option - chassis & top finish - top material

ashton 800 series

	1			
model number UM872L-EHFP2F 	_ executive "u" unit 104 72 29	freight list \$ zone 1 list \$ zone 2 class 125 4,790 5,176 cwt 715 lb 5,176		model numberdescriptionUM872R-EHFP5Dexecutive "u" unit
	consists of: D872R-FP3D single pedestal desk right box/box/file pedestal B848-EH bridge with open kneespace C872L-FM2F single pedestal credenza left lateral file pedestal	d w quantity 36 72 29 1 APPROACH: 7'' 1 KNEESPACE: 35'' 1 20 48 29 KNEESPACE: 48'' 1 20 72 29 KNEESPACE: 14.5'' 1		
model number UM872R-EHFM5D ⁻ ⁻	executive "u" unit 104 72 29	freight list \$ zone 1 list \$ zone 2 class 125 4,241 4,550 cwt 680 lb 680 lb cu ft 82 82		model numberdescriptionUM872L-EHFM5Dexecutive "u" unit
	consists of: D872L-FM single pedestal desk left box/file pedestal B848-EH bridge with open kneespace C872R-FM5D single pedestal credenza right multi-file pedestal	d w h quantity 36 72 29 1 APPROACH: 7" 1 KNEESPACE: 36" 1 20 48 29 KNEESPACE: 45" 1 20 72 29 KNEESPACE: 18.75" 1		
model number UM872L-EHFP5D 	executive "u" unit 104 72 29	freight list \$ zone 1 list \$ zone 2 class 125 4,621 4,958 cwt 715 lb 4,958		model number description UM866R-EHFM executive "u" unit
	consists of: D872R-FP single pedestal desk right file/file pedestal B848-EH bridge with open kneespace C872L-FM5D single pedestal credenza left multi-file pedestal	d w h quantity 36 72 29 1 APPROACH: 7'' 1 1 20 48 29 1 KNEESPACE: 48'' 1 1 20 72 29 1 KNEESPACE: 18.75'' 1 1		
top P laminate top	 \$197 list upcharge for (TH) Typing Height ashton full modesty panel and 3/4 drawer pedestal (FM) or full to the floor pedestal and full modesty panel (FP) \$191 list upcharge for (TH) Typing Height 		lamin tops on	
edge G	returns custom length return sizes are available up to 65" w lengthwise (opposite the desk grain), add \$410 list a	vith the grain direction running and specify length.		



	d	w	h	freight		list \$	\$ zone	e 1	list \$	zone 2
	104	72	29	class 125 cwt 715 cu ft 82		4,62	1		4,958	
consis	ts of:				d	w	h	qua	antity	
D872L-I single p left file/i	edesta		<		:	72 DACH: 7 SPACE: 3		1		
B848-El bridge v		en kn	eespac	e	20 ĸnees	48 SPACE: 4	29 15''	1		
C872R- single p	edesta				20 KNEES	72 SPACE: 1	29 '8.75''	1		
right mu	ulti-file	pede	stal		: 			:		
right mu	d	w	h	freight			\$ zone	e 1		zone 2
right mu	1	w 72		freight class 125 cwt 715 cu ft 82		list \$ 4,24		÷ • 1	list \$ 4,550	zone 2
right mu	d 104	w	h	class 125 cwt 715	lb	4,24	1		4,550	zone 2
consis	d 104	w	h	class 125 cwt 715				qua		zone 2
consis D872R- single p	d 104 ts of: FM	w 72	h 29	class 125 cwt 715	lb d 36 APPRO	4,24	h 29		4,550	zone 2
consis	d 104 ts of: FM edesta x/file p	w 72 Il desi	h 29 K	class 125 cwt 715 cu ft 82	lb d 36 <i>АРРРС</i> <i>КNEES</i> 20	4,24 w 72 DACH: 7	h 29 35'' 29	qua	4,550	zone 2

single pedestal credenza left multi-file pedestal

d	w			list \$ zone 1	list \$ zone 2
104	66	29	class 125 cwt 560 lb cu ft 77	3,532	3,815

consists of:	d w h	quantity
D866L-FM single pedestal desk left box/file pedestal	36 66 29 APPROACH: 10'' KNEESPACE: 30''	1
B848-EH bridge with open kneespace	20 48 29 KNEESPACE: 48''	1
C866R-FM single pedestal credenza right box/file pedestal	20 66 29 KNEESPACE: 26''	1

ashton ⁸⁰⁰



unit identification (type), top dimension - chassis option - chassis & top finish - top material

returns custom length return sizes are available up to 65" with the grain direction running lengthwise (opposite the desk grain), add \$410 list and specify length.

ashton 800 series

1			
model numberdescriptionUM866L-EHFMexecutive "u"	init 104 66 29 class 124 cwt 560 cu ft 77	o lb	model numberdescriptionUM86630R-EHFMexecutive "u" unit
	consists of: D866R-FM single pedestal desk right box/file pedestal B848-EH bridge with open kneespace C866L-FM single pedestal credenza left box/file pedestal	d w h quantity 36 66 29 1 APPROACH: 10'' 1 KNEESPACE: 30'' 1 20 48 29 KNEESPACE: 48'' 1 20 66 29 KNEESPACE: 26'' 1	
model number description UM866R-EHFP	init d w h freight 104 66 29 class 124 cwt 600 cu ft 77	0 lb	model numberdescriptionUM86630L-EHFMexecutive "u" unit
	consists of: D866L-FP single pedestal desk left file/file pedestal B848-EH bridge with open kneespace C866R-FP single pedestal credenza right box/box/file pedestal	d w h quantity 36 66 29 1 APPROACH: 10'' 1 KNEESPACE: 30'' 1 20 48 29 1 KNEESPACE: 48'' 1 20 66 29 1 KNEESPACE: 26'' 1	
model number description UM866L-EHFP	init 104 66 29 class 124 cwt 600 cu ft 77	0 lb dl 0	model number description UM86630R-EHFP executive "u" unit
	consists of: D866R-FP single pedestal desk right file/file pedestal B848-EH bridge with open kneespace C866L-FP single pedestal credenza left box/box/file pedestal	d w h quantity 36 66 29 1 APPROACH: 10'' 1 KNEESPACE: 30'' 1 20 48 29 1 KNEESPACE: 48'' 1 20 66 29 1 KNEESPACE: 26'' 1	
	odesty panel and 3/4 drawer pedestal (FM) or the floor pedestal and full modesty panel (FP). arge for (TH) Typing Height		Iaminate 3L-P walnut / laminate tops only 4L-P dark mahogany on walnut / laminate 25M-P mahogany on walnut / laminate 25C-P cherry on walnut / laminate

edge



	d	w	h	freight		list	\$ zone	1	list \$	zone
	98	66	29	class 125 cwt 550 cu ft 69		3,22	7		3,484	
consis	ts of:				d	w	h	qua	antity	
)86630 ingle p eft box/	edesta				30 KNEES	66 SPACE: S	29 30''	1		
B848-E⊦ bridge v		oen kn	eespace	e	20 ĸnees	48 SPACE: 4	29 48''	1		
C866R-I single p right bo:	edesta				20 KNEES	66 SPACE: 3	29 30''	1		
	d	w	h	freight		list	\$ zone	1	list \$	zone
	d 98	w 66	h 29	freight class 125 cwt 550 cu ft 69		list 3,22		1	list \$ 3,484	zone
consis	98	66		class 125 cwt 550				:		zone
consis D86630 single p box/file	98 ts of: R-FM edesta	66 al desl	29	class 125 cwt 550	d 30	3,22	7 h 29	:	3,484	zone
D86630 single p	98 ts of: R-FM edesta pedes	66 al desl	29	class 125 cwt 550 cu ft 69) lb d 30 клеез 20	3,22 w 66	h 29 30''	qua	3,484	zone

d	w	h	freight	list \$ zone 1	list \$ zone 2
98	66	29	class 125 cwt 550 lb cu ft 69	3,893	4,204

consists of:	d	w	h	quantity
D86630L-FP single pedestal desk left file/file pedestal	30 (KNEESPA	66 ACE: 30	29)''	1
B848-EH bridge with open kneespace	20 KNEESPA	48 ACE: 48	29 3''	1
C866R-FP single pedestal credenza right box/box/file pedestal	20 (KNEESPA	66 ACE: 30	29)''	1



ashton 800 series

unit identification (type), top dimension - chassis option - chassis & top finish - top material

model number	description	d	w	h	freigh	nt	1	ist	\$ zon	e 1	list \$ zone 2
UM86630L-EHFP 	executive "u" unit	98	66	29	class cwt cu ft	550 lb	:	3,89	3		4,204
	D8663 single	sts of: OR-FP pedest le/file p	al desł			d 30 ĸne	(w 66 ACE: 3	h 29 30''	qu a 1	antity
		with o	pen kn	eespace	e		ESPA	48 \ce: +		1	
		-FP pedest x/box/f				20 KNE		66 ACE: 3	29 30''	1	

	model number TD872	description desk top transaction counter for use with 72" desk only		w h 72 15.25	freight class 85 cwt 90 lb cu ft 6	list\$ zone 1 930	list \$ zone 2 999
	TD866	desk top transaction counter for use with 66" desk only	12	66 15.25	class 85 cwt 84 lb cu ft 6	930	999
	TD86630	desk top transaction counter for use with 30" x 66" desk only	12	66 15.25	class 85 cwt 84 lb cu ft 6	930	999
	TM872R	desk top transaction/reception gallery for use with executive height 72" "I" unit	<i>тор</i> 84	72 15.25 72 14 7 PANELS	class 85 cwt 100 lb cu ft 6	1,375	1,478
	TM872L	desk top transaction/reception gallery for use with executive height 72" "I" unit	<i>тор</i> 84	72 15.25 72 14 7 PANELS	class 85 cwt 100 lb cu ft 6	1,375	1,478
	TM866R	desk top transaction/reception gallery for use with executive height 66" "I" unit	тор 84	66 15.25 66 14 7 PANELS	class 85 cwt 94 lb cu ft 6	1,375	1,478
	TM866L	desk top transaction/reception gallery for use with executive height 66" "I" unit	<i>тор</i> 84	66 15.25 66 14 <i>Y PANELS</i>	class 85 cwt 94 lb cu ft 6	1,375	1,478
	TM86630R	desk top transaction/reception gallery for use with 30" x 66" "I" unit	тор 78	66 15.25 66 14 <i>(PANELS</i>	class 85 cwt 94 lb cu ft 6	1,375	1,478
	TM86630L	desk top transaction/reception gallery for use with 30" x 66" "I" unit	тор 78	66 15.25 66 14 <i>Y PANELS</i>	class 85 cwt 94 lb cu ft 6	1,375	1,478
laminate tops only	3L-P walnut / lamina 4L-P dark mahogany 25M-P mahogany on w 25C-P cherry on walnu	on walnut / laminate					

top	P laminate top	ashton full modesty panel and 3/4 drawer pedestal (FM) or full to the floor pedestal and full modesty panel (FP).
		\$191 list upcharge for (TH) Typing Height
edge	G	returns custom length return sizes are available up to 65" with the grain direction running lengthwise (opposite the desk grain), add \$410 list and specify length.





ashton 800 series

unit identification (type), top dimension - chassis option - chassis & top finish - top material

model number TU872R	description desk top transaction/reception gallery for use with 72" right "u" unit	d w h 12 72 15.25 TOP 104 72 14 GALLERY PANELS	freight class 85 cwt 150 lb cu ft 8	list \$ zone 1 1,858	list \$ zone 2 2,001
TU872L	desk top transaction/reception gallery for use with 72" left "u" unit	12 72 15.25 TOP 104 72 14 GALLERY PANELS	class 85 cwt 150 lb cu ft 8	1,858	2,001
TU866R	desk top transaction/reception gallery for use with 66" right "u" unit	12 66 15.25 TOP 104 66 14 GALLERY PANELS	class 85 cwt 145 lb cu ft 8	1,858	2,001
TU866L	desk top transaction/reception gallery for use with 66" left "u" unit	12 66 15.25 TOP 104 66 14 GALLERY PANELS	i class 85 cwt 145 lb cu ft 8	1,858	2,001
TU86630R	desk top transaction/reception gallery for use with 30" x 66" "u" unit	12 66 15.25 _{GALLERY} 98 66 14	class 85 cwt 145 lb cu ft 8	1,858	2,001
TU86630L	desk top transaction/reception gallery for use with 30" x 66" "u" unit	12 66 15.25 _{GALLERY} 98 66 14	class 85 cwt 145 lb cu ft 8	1,858	2,001

P laminate top top edge

G



ashton ⁸⁰⁰